





# Monster Madness Worksheets

Name \_\_\_\_\_ Date \_\_\_\_\_



PRE-K • 01


MONSTER MADNESS • MOTOR SKILLS

**Instructions:** Have students trace the lines that lead from the monsters to their pets.

# Monster Madness Worksheets

Name \_\_\_\_\_ Date \_\_\_\_\_

PRE-K • 02




A	B	C		E
	G		I	
K	L			O
	Q	R	S	
U		W		Y

MONSTER MADNESS • ALPHABET FUN

**Instructions:** Have students fill in the missing squares to complete the alphabet.

# Monster Madness Worksheets

Name \_\_\_\_\_ Date \_\_\_\_\_



PREK-K • 03

MONSTER MADNESS • FREAKY FACES

**Instructions:** Have students draw in the monster's face.

# Monster Madness Worksheets

Name \_\_\_\_\_ Date \_\_\_\_\_



GRADE ONE • 01




MONSTER MADNESS • MISSING ELEMENTS

**Instructions:** There are 19 differences in the pictures. Have students circle what's different in the bottom picture. Then have them color both pictures.

# Monster Madness Worksheets

Name \_\_\_\_\_ Date \_\_\_\_\_

GRADE ONE • 02



MONSTER MADNESS • PICTURE PUZZLE I

**Instructions:** Have students cut out the creature above. Then have them use the alphabet-number grid to put the monster back together again on the Picture Puzzle II worksheet.

# Monster Madness Worksheets

Name \_\_\_\_\_ Date \_\_\_\_\_

	1	2	3
A			
B			
C			
D			


**Instructions:** Have students use the cut outs and alphabet-number grid from worksheet I to put the monster back together again.

# Monster Madness Worksheets

Name \_\_\_\_\_ Date \_\_\_\_\_

**Instructions:** Using the color key, color the clocks to show the different times in the monster's day.

1) Go to School	8:00 (purple)
2) Eat lunch	11:30 (orange)
3) Have recess	2:00 (green)
4) Take bus home	3:30 (blue)




# Monster Madness Worksheets

Name \_\_\_\_\_ Date \_\_\_\_\_

**Instructions:** Can you find all 20 monstrous words?

H A U N T E D S P E L L  
Y S M O O N L I G H T N  
D P T R E A T N F F H O  
N O T R I C K A O H X R  
A O H O W L Z M F B S D  
C K G R A V E Y A R D L  
H A L L O W E E N T M U  
C Y C L O P S G S S U A  
G O B L I I N O C O M C  
M O N S T E R O A H M X  
O C T O B E R B R G Y A  
D R A C U L A Q Y T I U




boogeyman	candy	cauldron	cyclops	dracula
ghost	goblin	graveyard	halloween	haunted
howl	monster	moonlight	mummy	october
scary	spell	treat	trick	spook

# Monster Madness Worksheets

Name \_\_\_\_\_ Date \_\_\_\_\_

**Instructions:** Unscramble the ghoulish words below.



SKREAF \_\_\_\_\_

PRECEY \_\_\_\_\_

PREVAMIS \_\_\_\_\_

WHEELAONL \_\_\_\_\_

STRATE \_\_\_\_\_

MUSSTOCE \_\_\_\_\_

VERAGS \_\_\_\_\_



# Monster Madness Worksheets

Name \_\_\_\_\_ Date \_\_\_\_\_

**Instructions:** How many words can you make from the letters in Jack o' Lantern? If you need more space, use the back of the worksheet.

